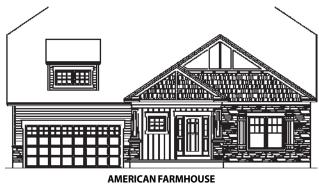
THE **LEIGHTON** MULTI-GENERATION FLOORPLAN

1.5 Story, 2,677 sq.ft.





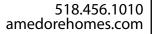
AMERICAN CRAFTSMAN elevation shown with optional cultured stone.



Shown with optional cultured stone.



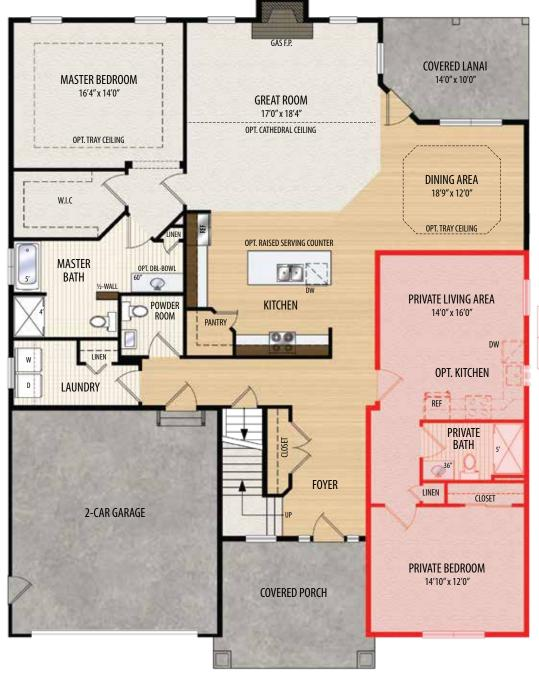
Marketing Disclaimer: The renderings and visual media used in our marketing are for illustrative purposes only. They depict options and upgrades that are available to purchase but may not be included in the standard feature package. For a full list of our models, standard features and available options contact a member of our sales team. All plans and specifications are believed correct at time of publication, however accuracy is not fully guaranteed. All dimensions, sizes, and descriptions shown are approximate. Amedore Homes et al, reserves the right to revise content without notice or obligation.





MAIN HOME: 1.5 Story • 2,117 sq.ft. • 2 Bedrooms • 2.5 Baths • Opt. Finished Basement • Covered Lanai • 2 Car Garage

MULTI-GEN HOME: 1 Story • 560 sq.ft. • 1 Bedroom • 1 Bath • Opt. Kitchen • Living Area





Highlighted in red, this private suite offers a full kitchen with space for a dinette set, a private living area for relaxation, a full bathroom, and a secluded bedroom.

The main home is ideal for larger family gatherings when you wish to be more social.







Marketing Disclaimer: The renderings and visual media used in our marketing are for illustrative purposes only. They depict options and upgrades that are available to purchase but may not be included in the standard feature package. For a full list of our models, standard features and available options contact a member of our sales team. All plans and specifications are believed correct at time of publication, however accuracy is not fully guaranteed. All dimensions, sizes, and descriptions shown are approximate. Amedore Homes et al, reserves the right to revise content without notice or obligation.

518.456.1010 amedorehomes.com

